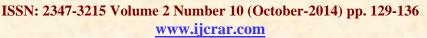



International Journal of Current Research and Academic Review





Encounter fish species of Bundelkhand region with special reference to Damoh district M.P. India

Mukesh Kumar Napit*

Department of Zoology, Swami Vivekanand Govt. College Berasia, Bhopal (M.P.), India *Corresponding author

KEYWORDS

ABSTRACT

Fish Fauna, Biodiversity, Endangered Species The pollutants and drastic environmental variation have also adversely effected and changed water qualities i.e. colour, hardness, turbidity, alkalinity, pH. COD, BOD and TDS etc. Aquatic life, thus, also is affected. Changes in morphology of fish like-colour, pigmentation, length, weight mass, structure of scales, finrays etc. may occur. This can not be ignored that the afore-mention variation may be responsible to develop new varieties or sub species. Unfortunately, negligible work is done in relation to fish fauna of the area in recent-past. Though, appreciable limnological work is done, yet the fish fauna remained unexplored. The fauna study is of tremendous significance in determining population density and calculating sub specific diversity and conservation of ecosystem in Damoh District.

Introduction

The Bundelkhand region of north India is encompassed by two states, i.e., M.P. and U.P. Its greater part falls in M.P. covering 5 district viz, Damoh, Sagar, Chhatarpur, Tikamgarh and Panna. Its terrain being rocky has reduced water level, and due to this, the area has much irrigation potentiality. With a view to meet this demand of the region M.P. state irrigation department is giving greater importance to the development of irrigation projects in Bundelkhand region. Accordingly, many major, medium and minor irrigation reservoirs are constructed. Rajnagar lake, Ponds and river's (Kopra, Sunar and

Viyarma), are located in Damoh district of M.P.

The entire surrounding of the water bodies is covered by deciduous forest. A sparsely bushy Jungle also exists at the basin of he reservoirs. Although, the district is rich in having natural water bodies, like lake, Ponds ,reservoir and rivers. Very scanty work is available on the fresh water, fish fauna. These water bodies are main source of water supply, which is utilized for drinking, bathing, washing etc. But now a days, these water bodies are highly polluted due to the Industrial effluents, insecticides, herbicides,

weedicides, fungicides and other human activities, Nitrate, Calcium chloride and non soluble Phosphate have increased to alarming level and decomposition of excessive bloom releases the methane and ammonia gases in water. Study of biodiversity of fish fauna and their identification, is one of the interesting field of biological research, which gives us an idea abut the morphological variation and population diversity of fauna in polluted and non polluted site of any particular habitat.

Soni and Bais; (1986) Thakur and Sharma; (1986), did limnological work on Sagar-Damoh, water bodies and reported some physical and chemical components, Jhingran (1985), described the morphological variation and population density of fish in Bangladesh and Andhra Pradesh, and Thakur; (1986), reported distribution of fresh water fishes in Madhya Pradesh, but nobody has paid any attention to their correlation with the Fish faunal

Material and Methods

The water samples were collected during July 2011 to June 2012. The Method of water analysis would be adopted as per APHA standard method. Eleven Physicochemical parameters were analyzed and Amphibian were grouped accordingly.

Fish collected seasonally, from all polluted and non polluted selected sites by hand picking or fishing nets and would be preserved in 5-10% formaldehyde in glass or plastic bottle. Authentic keys for identification and classification of fish, would be used. Days fauna. (1958), fish identification by H.R. Singh, Jhingaran (1985).

Results and Discussion

The present investigation is planned to emphasize, the correlation of physic-

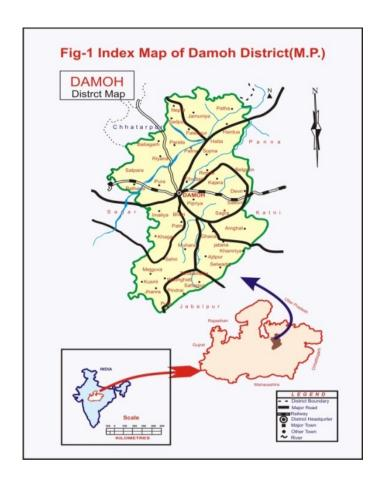
chemical component with fresh water Fish fauna of Damoh. Efforts would be made to find out the factors relating with the decline or increase in the biodiversity, for morphological variations and populations density, Because of pollution, human invasion and production of selective many species of fish has fallen to alarming level, because of this also the biodiversity of this region has become unaffordable.

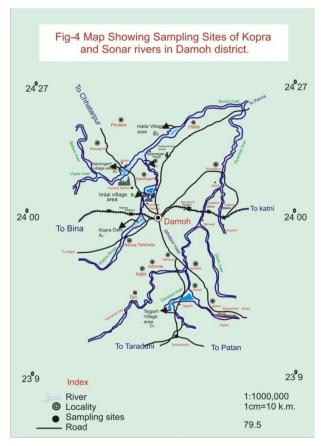
The study will provide information of water pollution and morphological variation with population density of fish fauna. The population density of fish, may help to know about the species which may be endangered, or at the verge of extinction in the locality.

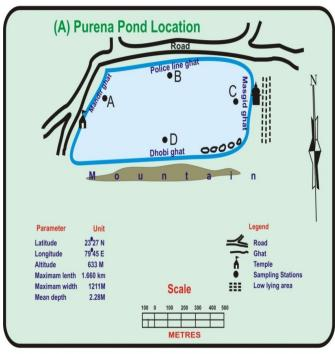
Threatned Fish Fauna Biodiversity

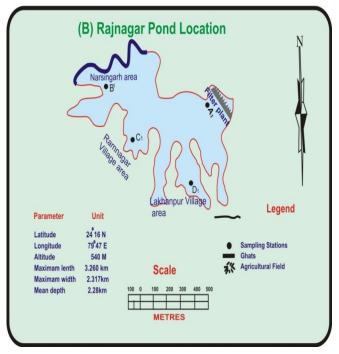
Though the introduction of the African Cichlid. **Oreochromis** mossambicus (Tilapia) in this region has been claimed as a success story by fishery experts, the species seem to have caused unanticipated impact on the fresh water bodies of this region. Though it is a species adapted for reverine life, it was introduced extensively in lentic and lotic water bodies (Purana pond, Ragnagar pond, Kopra river and Sonar river) in Damoh district. Being a prolific breeder and a hardy fish, Tilapia now dominates indigenous ichthyofauna in many water bodies of Damoh district. Studies on fish diversity of the study area in Damoh district, showed abundant population of Tilapia, replacing native fish fauna in many areas.

In Damoh district, the endemic species, *C. chagunia*, *G. gotyla*, *Oxygaster bacaila*, *L. guntea*, *O. bimaculatus*, *O. pabo*, *R. rita* and *R. pevimentata* etc, was found in patchy distribution in different localities of the water bodies, its occurrence was mostly rare and occasional is facing extinction due to the introduction of *O. moassmbicus*.









SPECIES ENCOUNTER RECORD OF FISHES DURING THE YEAR FROM JULY 2013 TO JUNE 2014 IN VARIOUS LOCALITIES OF DAMOH DISTRICT.

Species	Geographical Distribution	Distribution in the Study areas, (Stations)	Conservation Status (As per IUCN-1990)	Causes
Order: Clupeiformes Family: Notopteridae				
1. Notopterus chitala (Ham.)	Ind. (MP, UP., Bi.) Pak, Nep, Bur, Mal. Phil.	A, A ₁ , C ₁ , D ₁ , A ₂ , B ₂ , C ₂ , A ₃ , B ₃ , C ₃	EN	F, Cult, Ur, Pl, Ind, Hd.
2. Notopterus notopterus (Pallas)	Ind. (MP, UP., Bi.) Pak, Nep, Bur, Mal. Phil.	A,B,C,D, A ₁ , B ₁ , C ₁ , D ₁ , A ₂ , B ₂ , C ₂ , A ₃ , B ₃ , C ₃	LRnt	F, Cult, Ur, Pl, Ind, Hd.
Order: Cypriniformes Family: Cyprinidae				
3. Barilus bendelisis (Ham.)	Ind. (MP., As. Him.) Tha, Cey, Pak.	A, C ₃	NE	F, Ur, Pl, Ind, Hd.
4. Barilus bola (Ham.)	Ind. (MP., UP., Ori. Pun., Bi), Pak, Bur, Bag.	A, C ₃	EN	F, Ur, Pl, Ind, Hd.
5. Catla catla (Ham.)	Ind. (M.P, U.P., Bi.), Pak, Bur, Bag.	A,B,C,D, A ₁ , B ₁ , C ₁ , D ₁ , A ₂ , B ₂ , C ₂ , A ₃ , B ₃ , C ₃	Vu	Cult, Ur, Pl, Ind, Hd.
6. Chaguius chagunio (Ham.)	Ind. (MP, Ori, Pun. Bi.), Pak, Bur.	C_3 $A_2, B_2, C_2, A_3, B_3, C_3$	EN	F, Ur, Pl, Ind, Hd.
7. Chela atpar (Ham.)	Ind. (MP, UP., Ori.) Bur.	A,C,D, A ₁ , B ₁ , C ₁ , D ₁ , A ₂ , B ₂ , C ₂ , A ₃ , B ₃ , C ₃	LRlc	F, Ur, Pl, Ind, Hd.
8. Chela laubuca (Ham.)	Ind. (MP.,WB, Pun. UP) Pak, Bur.	A ₂ , B ₂ , C ₂ , A ₃ , B ₃ , C ₃ B ₁ , D ₁ , A ₂ , B ₂ , C ₂ , A ₃ , B ₃ , C ₃	LRnt	F, Ur, Pl, Ind, Hd.
9. Cirrhinus mrigala (Ham.)	Ind. (MP., UP, Bi.) Pak, Bag, Bur.	A,B,C,D, A ₁ , B ₁ , C ₁ , D ₁ , A ₂ , B ₂ , C ₂ , A ₃ , B ₃ , C ₃	Vu	F, Ur, Pl, Ind, Hd.
10. Cirrhinus cirrhosus (Ham.)	Ind. (MP, UP, Bi.) Pak, Bag, Nep. Bur.	B ₁ , D ₁ , A ₂ , B ₂ , C ₂ , A ₃ , B ₃ , C ₃	LRlc	F, Ur, Pl, Ind, Hd.
11. Cirrhinus reba (Ham.)	Ind. (MP, UP, Bi.) Pak, Bag, Nep. Bur.	$A,C,D, A_1, B_1, C_1, D_1,$	Vu	F, Ur, Pl, Ind, Hd.
12. Danio devario (Ham.)	Ind. (MP., UP, Bi.) Pak, Tha.	A ₂ , B ₂ , C ₂ , A ₃ , B ₃ , C ₃ A, A ₃ , B ₃ , C ₃	CR	F, Ur, Pl, Ind, Hd.
13. Garra gotyla (Gray)	Ind. (MP., Ori. Bi.) Pak.	A, C_2, A_3, B_3, C_3	NE	F, Ur, Pl, Ind, Hd.
14. Labeo bata (Ham.)	Ind. (MP., UP, Bi., Ori. WB, As.) Pak, Cey.	A,B,C,D, A ₁ , B ₁ , C ₁ , D ₁ , A ₂ , B ₂ , C ₂ , A ₃ , B ₃ , C ₃	LRnt	F, Cult, Ur, Pl, Ind, Hd.
15. Labeo boga (Bloch.)	Ind. (MP, Bi., Mad.) Bur.	A,B,C,D, A ₁ , B ₁ , C ₁ , D ₁ , A ₂ , B ₂ , C ₂ , A ₃ , B ₃ , C ₃	Vu	F, Ur, Pl, Ind, Hd.
16. Labeo calbasu (Ham.)	Ind. (MP,UP, Bi.) Pak, Bur.	A ₁ , B ₁ , A ₂ , B ₂ , C ₂ , A ₃ , B ₃ , C ₃	LRnt	F, Cult, Ur, Pl, Ind, Hd.
17. Labeo gonius (Ham.)	Ind. (MP.,Bi.) Pak, Bur	$A, D, A_1, B_1, C_1, D_1,$	LRnt	F, Ur, Pl, Ind, Hd.
18. Labeo pangusia (Ham.)	Ind. (MP.,UP, Bi.) Pak, Bur.	A ₂ , B ₂ , C ₂ , A ₃ , B ₃ , C ₃ A, D, A ₁ , A ₂ , B ₂ , C ₂ , A ₃ , B ₃ , C ₃	LRnt	F, Cult, Ur, Pl, Ind, Hd.
19. Labeo rohita (Ham.)	Ind. (MP.,UP, Bi.) Pak, Bur.	A,B,C,D, A ₁ , B ₁ , C ₁ , D ₁ , A ₂ , B ₂ , C ₂ , A ₃ , B ₃ , C ₃	LRnt	F, Ur, Pl, Ind, Hd.
20. Labeo fimbriatus (Ham.)	Ind. (MP.,Bi,) Bur.	B,C,D, B ₁ , A ₂ , B ₂ , C ₂ , A ₃ , B ₃ , C ₃ ,	LRnt	F, Cult, Ur, Pl, Ind, Hd.
21. Osteobrama cotio (Ham.)	Ind. (MP.,Bi,) Pak,	$A, B_2, C_2, A_3, B_3, C_3$	LRnt	F, Ur, Pl, Ind, Hd.

	Bur.			
22. Oxygaster bacaila (Ham.)	Ind. (MP.,UP,) Pak, Cey.	$A, B_2, C_2, A_3, B_3, C_3$	EN	F, Ur, Pl, Ind, Hd.
23. Puntius chola (Ham.)	Ind. (MP.,UP, Bi.) Pak, Bur.	A,B,C,D, A ₁ , B ₁ , C ₁ , D ₁ , A ₂ , B ₂ , C ₂ , A ₃ , B ₃ , C ₃	Vu	F, Ur, Pl, Ind, Hd.
24. Puntius chrysopterus (Mc Clelland)	Ind. (MP.,UP, Bi. As.) Bur.	B,C,D, D ₁ , A ₂ , B ₂ , C ₂ , A ₃ , B ₃ , C ₃	CR	F, Cult, Ur, Pl, Ind, Hd.
25. Puntius conchonius	Ind. (MP.,Bi,) Pak	$A,B,C,D, A_1, B_1, C_1,$	Vu	F, Ur, Pl, Ind, Hd.
(Ham.)	ind. (vii .,Di,) i ak	$D_1, A_2, B_2, C_2, A_3, B_3, C_3$	V u	1, 01, 11, md, 11d.
26. Puntius sarana (Ham.)	Ind. (MP.,UP, Bi.) Pak, Bur.	A, C,D, A ₁ , B ₁ , C ₁ , D ₁ , A ₂ , B ₂ , C ₂ , A ₃ , B ₃ , C ₃	Vu	F, Cult, Ur, Pl, Ind, Hd.
27. Puntius sophore (Ham.)	Ind. (MP.,Bi.,) Pak, Bur.	A, C,D, A ₁ , B ₁ , C ₁ , D ₁ , A ₂ , B ₂ , C ₂ , A ₃ , B ₃ , C ₃	Vu	F, Cult, Ur, Pl, Ind, Hd.
28. Puntius ticto (Ham.)	Ind. (MP.,Ori. Pun. Bi.) Pak, Bur, Cey.	$A, A_2, B_2, C_2, A_3, B_3, C_3$	LRnt	F, Cult, Ur, Pl, Ind, Hd.
29. Puntius filamentosus (Ham.)	Ind. (MP.,UP, Bi.) Bur.	C ₁ , A ₂ , B ₂ , C ₂ , A ₃ , B ₃ , C ₃	NE	F, Ur, Pl, Ind, Hd.
30. Rasbora daniconius (Ham.)	Ind. (MP.,UP, Bi.) Bur.	B ₃ , C ₃	NE	F, Cult, Ur, Pl, Ind, Hd.
31. Rasbora elonga (Ham.)	Ind. (MP.,Bi,) Pak, Cey, Bur, Mal.	B ₃ , C ₃	Vu	F, Cult, Ur, Pl, Ind, Hd.
32. Tor pituitora (Ham.)	Ind. (MP.,Bi., UP) Bur.	A ₃ , B ₃ , C ₃	Vu	F, Ur, Pl, Ind, Hd.
33. Tor khudree (Ham.)	Ind. (MP.,Bi,) Pak	A ₃ , B ₃ , C ₃	Vu	F, Ur, Pl, Ind, Hd.
34. Cyprinus carpio (Ham.)	Ind. (MP.,UP,Bi. Pun.) Pak	A,B,C,D, A ₁ , B ₁ , C ₁ , D ₁ , A ₂ , B ₂ , C ₂ , A ₃ , B ₃ , C ₃	NE	F, Ur, Pl, Ind, Hd.
Family : Cobitidae		-5		
35. Lepidocephalichthys guntea (Ham.)	Ind. (MP.,UP, Bi.) Pak, Bur.	A_2, A_3, B_3, C_3	NE	F, Ur, Pl, Ind, Hd.
36. Nemacheilus botia (Ham.)	Ind. (MP., Bi.) Pak, Bur.	A_2, A_3, B_3, C_3	EN	F, Cult, Ur, Pl, Ind, Hd.
Family : Siluridae	Dui.			110.
37. Ompok bimaculatus (Bloch.)	Ind. (MP, UP, Bi.), Pak, Cey, Bur, Mal, Chi.	A,B,C,D, A ₁ , B ₁ , C ₁ , D ₁ , A ₂ , B ₂ , C ₂ , A ₃ , B ₃ , C ₃	EN	F, Ur, Pl, Ind, Hd.
38. Ompok pabo (Ham.)	Ind (MP, UP, Bi, Ori, Pun.) Pak Pak, Bur.	A ₁ , B ₁ , C ₁ , D ₁ , A ₂ , B ₂ , C ₂ , A ₃ , B ₃ , C ₃	EN	F, Ur, Pl, Ind, Hd.
39. Wallago attu (Bl. & Schn.)	Ind. Pak, Cey, Bur, Chi.	A,B,C,D, A ₁ , B ₁ , C ₁ , D ₁ , A ₂ , B ₂ , C ₂ , A ₃ , B ₃ , C ₃	LRnt	F, Ur, Pl, Ind, Hd.
Family : Bagridae				
40. Mystus bleekeri (Day)	Ind. (MP., UP, Bi.) Pak, Bur, Cey.	A,B,C,D, A ₁ , B ₁ , C ₁ , D ₁ , A ₂ , B ₂ , C ₂ , A ₃ , B ₃ , C ₃	Vu	F, Ur, Pl, Ind, Hd.
41. Mystus cavasius (Ham.)	Ind. (MP, AS, Ori, Mad.) Pak, Bur.	A,B,C,D, A ₁ , B ₁ , C ₁ , D ₁ , A ₂ , B ₂ , C ₂ , A ₃ , B ₃ , C ₃	LRnt	F, Cult, Ur, Pl, Ind, Hd.
42. Mystus menoda (Ham.)	Ind. (MP.,UP, Bi. Ori, WB, As.) Pak. Bur.	B ₁ , A ₂ , B ₂ , C ₂ , A ₃ , B ₃ , C ₃	NE	F, Cult, Ur, Pl, Ind, Hd.
43. Mystus vittatus (Bloch.)	Ind. (MP, UP, Bi.) Pak, Cey, Bur	A, D, A ₁ , B ₁ , C ₁ , D ₁ , A ₂ , B ₂ , C ₂ , A ₃ , B ₃ , C ₃	Vu	F, Cult, Ur, Pl, Ind, Hd.
44. Mystus aor (Ham.)	Ind. (MP, UP, Bi, Ori, Pun.) Pak, Bur.	A, A ₁ , B ₁ , C ₁ , D ₁ , A ₂ , B ₂ , C ₂ , A ₃ , B ₃ , C ₃	NE	F, Cult, Ur, Pl, Ind, Hd.
45. Mystus seenghala (Sykes.)	Ind. (MP, Bi, Ori, Pun.) Pak, Bur.	A,B,C,D, A ₁ , B ₁ , C ₁ , D ₁ , A ₂ , B ₂ , C ₂ , A ₃ , B ₃ , C ₃	NE	F, Cult, Ur, Pl, Ind, Hd.

46. Rita rita (Ham.)	India, Pak, Bur.	A, A_2, B_2, B_3, C_3	EN	F, Cult, Ur, Pl, Ind, Hd.
47. Rita pevimentata (Ham.)	Ind. (M.P., Bi.) Pak, Bag.	A_2, B_3, B_3, C_3	EN	F, Cult, Ur, Pl, Ind, Hd.
Family : Sisoridae	Tun, Bug.			F, Cult, Ur, Pl, Ind, Hd.
48. Bagarius bagarius (Ham.)	India and Pak.	C ₃	CR	F, Cult, Ur, Pl, Ind, Hd.
Family: Schilbeidae				1
49. Eutropiichthys vacha	India and Bur.	C_2, A_3, B_3, C_3	EN	F, Ur, Pl, Ind, Hd.
(Ham.)				
Family : Saccobranchidae				
50. Heteropneustes fossilis (Bloch.)	Ind. (MP, UP, Bi.) Pak, Cey, Bur, Chi.	A,B,C,D, A ₁ , B ₁ , C ₁ , D ₁ , A ₂ , B ₂ , C ₂ , A ₃ , B ₃ , C ₃	Vu	F, Ur, Pl, Ind, Hd.
Family: Clariidae				
51. Clarias batrachus (Linn.)	Ind. (MP, UP, Bi.Pun.) Pak, Bur.	B,C,D, A ₁ , B ₁ , C ₁ , D ₁ , A ₂ , B ₂ , C ₂ , A ₃ , B ₃ , C ₃	Vu	F, Cult, Ur, Pl, Ind, Hd.
Order : Beloniformes Family: Belonidae				
52. Xenentodon cancila	Ind. (MP, UP, Bi.)	A,B,C,D, A ₁ , B ₁ , C ₁ ,	LRnt	F, Cult, Ur, Pl, Ind,
(Ham.)	Pak, Bur, Cey.	D ₁ , A ₂ , B ₂ , C ₂ , A ₃ , B ₃ , C ₃	LKIII	Hd.
Order: Ophiocephaliformes Family: Ophiocephalidae				
53. Channa gachua (Ham.)	Ind. (MP, UP, As,Bi.) Pak, Cey, Bur.	A,B,C,D, A ₁ , B ₁ , C ₁ , D ₁ , A ₂ , B ₂ , C ₂ , A ₃ , B ₃ , C ₃	Vu	F, Ur, Pl, Ind, Hd.
54. Channa marulius (Ham.)	Ind. (MP, UP, Ori, WB, As), Bur.	C,D, B ₁ , A ₂ , B ₂ , C ₂ , A ₃ , B ₃ , C ₃	LRnt	F, Ur, Pl, Ind, Hd.
55. Channa puntatus (Bl.)	Ind. (MP, UP, Bi.) Pak, Cey	A,C,D, A ₁ , B ₁ , C ₁ , D ₁ , A ₂ , B ₂ , C ₂ , A ₃ , B ₃ , C ₃	LRnt	F, Ur, Pl, Ind, Hd.
56. Channa striatus (Bl.)	Ind. (MP, UP, Bi.) Pak, Cey, Chi. Phil.	A,B,C,D, A ₁ , B ₁ , C ₁ , D ₁ , A ₂ , B ₂ , C ₂ , A ₃ , B ₃ , C ₃	LRnt	F, Ur, Pl, Ind, Hd.
Order : Perciformes				
Family: Centropomidae	Ind (MD IID D:)	A D C D A D C	NE	E II. Di Ind IId
57. Chanda nama (Ham.)	Ind. (MP, UP, Bi.) Pak, Bur.	A,B,C,D, A ₁ , B ₁ , C ₁ , D ₁ , A ₂ , B ₂ , C ₂ , A ₃ , B ₃ , C ₃	NE	F, Ur, Pl, Ind, Hd.
58. Chanda ranga (Ham.)	Ind. (MP, UP, Ori, Pun) Pak, Bur.	B ₁ , A ₂ , B ₂ , C ₂ , A ₃ , B ₃ , C ₃	LRlc	F, Ur, Pl, Ind, Hd.
Family: Nandidae				
59. Nandus nandus (Ham.)	Ind. (MP, UP, Bi.Ori.) Bur.	A ₂ , B ₂ , C ₂ , A ₃ , B ₃ , C ₃	LRnt	F, Ur, Pl, Ind, Hd.
Family : Nandidae	I I AMD III	D 4 D C 4 D	7.7	E C L II BI I I
60. Anabas testudineus (Bloch.)	Ind. (MP, UP, Bi.WB, Pun.) Pak, Bur.	$\begin{bmatrix} B_1, A_2, B_2, C_2, A_3, B_3, \\ C_3 \end{bmatrix}$	Vu	F, Cult, Ur, Pl, Ind, Hd.
61. Colisa fasiatus (Bl. & Schn.)	Ind. (MP, UP, Bi.Ori.) Bur.	A ₂ , B ₂ , C ₂ , A ₃ , B ₃ , C ₃	LRnt	F, Cult, Ur, Pl, Ind, Hd.
Family : Gobioidae	· 			
62. Glossigobius giuris (Ham.)	Ind. (MP, Bi.) Cey.	A_2, B_2, C_2, B_3, C_3	LRnt	F, Cult, Ur, Pl, Ind, Hd.
Family: Cichlidae				
63. Oreochromus mossambica (Day)	Ind. (MP, UP, Bi.Ori, Pun, WB)	A,B,C,D, A ₁ , B ₁ , C ₁ , D ₁ , A ₂ , B ₂ , C ₂ , A ₃ , B ₃ , C ₃	Vu	F, Ur, Pl, Ind, Hd.
Family : Osphronemidae				
64. Osphronemus goramy (Ham.)	Ind. (MP, Bi.) Pak.	B ₃ , C ₃	EN	F, Ur, Pl, Ind, Hd.

Order :Mastacembeleformes				
Family: Mastacembelidae				
65. Mastacembelus armatus	Ind. (MP, UP, Bi.)	$A,B,C,D, A_1, B_1, C_1,$	NE	F, Ur, Pl, Ind, Hd.
(Lacepede)	Bur.	D_1 , A_2 , B_2 , C_2 , A_3 , B_3 ,		
		C_3		
66. Mastacembelus pancalus	Ind. (MP, UP,	A ₁ , B ₁ , A ₂ , B ₂ , C ₂ , A ₃ ,	NE	F, Ur, Pl, Ind, Hd.
(Ham.)	Bi.Ori.) Bur.	B_3, C_3		

Ind.- India; MP- Madhya Pradesh; UP.- Uttar Pradesh; Bi-Bihar, Ori- Orissa, Pun- Pujnab, WB- West Bengal, AS- Assam, Him-Himachal Pradesh, Mad- Madras, Pak- Pakistan, Nep- Nepal, Bur- Burma, Bag- Bangladesh, Mal- Malaya, Phil- Philippines, Tha- Thailand, Cey- Ceylon, Chi- China.

A= Mandirghat; B= Policelineghat; C= Maszidghat; D= Dhobighat; A_1 = Filter plant area; B_1 = Narsingarh area; C_1 = Ramnagar village area; D_1 = Lakhanpur village area; A_2 = Kopra Dam; B_2 = Imlai village area; C_2 = Madkoleshwar area; A_3 = Narsingarh village area; B_3 = Bhadbhada Dam; C_3 = Tejgarh village area.

NE- Not Evaluated, LRnt- Lower Risk near threatened, LRlc- Lower Risk least concern, Vu- Vulnerable, EN- Endangered, CR-Critically endangered. F- Food, S- Sport, Cult.- Cultivable, Ur- Urbanization, Pl- Pollution, Ind- Industrialization, Hd- Habitat destruction

O.mossambicus, because of similar ecological requirements may challenge their very survival.

Garra gotyala is collected from Narsingarh area. According to the original description this species can be readily distinguished from the other species of the genus by its elongated body form, broad head, broadly rounded snout without tubercles, absence of proboscis and lateral lobes, and total absence of scales on ventral surface and mid dorsal streak. The specimens collected in the present study indicate that all the above mentioned characters are present, except one. The specimens collected during the present study had scales on the mid dorsal streak.

During the present study it is concluded that the species with narrow range of temperature tolerance are *Nemachelius botia*, *Bagarius bagarius* and *Cyprinus corpio*, *Osphronemus goramy*, collected Brown Trout from Nidan water bodies of Veerangana Ranidurgawati Sanctuary, where the temperature in very low, also indicates their narrow range.

T. Pitutiora and T. Khudree have brought me surprise after identification which abolished by the report of the presence in

Narmada, Betwa and in Bundelkhand region by threatened Ichthyofauna of the river Narmada in western zone (Verma and Kanhere-2007). These two fishes were reported to be inhabitant of cold region, their presence in sanctuary region of Tejgarh, which is surrounded by deep forest and where water is deep. Though their population is not very high, yet their presence is made in Damoh district. It seems that either these fishes have got shelter by having in Narmada Betwa, so this region or put in the water body by some people or Agency. State Fisheries Department of Damoh district did not say anything about it.

Nandus nandus the only representative of the family nandidae since to be biomarker. Large number of depth have been observed during the month of August-September of this specimen probably because of like *C. chagunio, R. daniconius, T. Putuitora, T. Khudree, R. rita, B. bagarius, A. testudineus* and *O. goramy* are found in Kataw region in Ranidurgabati sanctuary of Singourgarh is reported perhaps the first time. The population of these fishes are very thin and is to speculate that the fishes have been introduce first time in this region during study period.

Ecosystem functioning is dictated to a large extent by diversity and the community

structure that results from factors such as richness and evenness of diversity. Thus, recent studies in biology focus more on the quantitative aspects of biodiversity that can be used to understand fluctuations in ecosystem functioning and help in prioritization of areas for conservation.

Conclusion

Though I have done hard efforts to collect and identify the fish of this locality. Still I feel like there is a big gap in study of biodiversity of this region. Feeding and reproduction behavioral study of many such animals are still to be done. Many morphological changes occur in males and female which will help other biologists. The depleting population of many species of the groups studied is very alarming and to prevent further loss of species it is the need of the time to awoken the villagers, tribal and citizens.

References

- 1. APHA (1985); Standard methods for examination of water and wastewater American Public Health Association Washington D.C. New York.
- 2. Days. F. (1958); Fresh water fish fauna of British India. Vol. 1,2,-3.
- 3. Jhingran, V.G. (1985); Fish and Fisheries of India. Hindustan Publishing Corporation Delhi.
- 4. Soni D.D. and Bais (1986); Fishes of Sagar District of Madhya Pradesh, *Bharti Journal*. Vol. 42, No.- 15(17) Part II Sec. –B pp 59-68.
- 5. Singh H.R. and Jhingran V.G. (1985); Freshwater fishes of Indian region, India, Narendra Publishing House, New Delhi.
- 6. Thakur S.S. (1986); Seasonal variation of pH and alkalinity and their interrelationship in Sagar Lake.

- *Geobios*, nest, Report 5 pp 187-190. Science, Acad. Vol.-2.
- 7. Thakur S.S. and Sharma A. (2004); Fish Diversity of Yashwant Sagar Reservoir Indore, Madhya Pradesh, Him. J.Env. Zool. Vol.- 18 No. (2) 2004 pp 117-119.
- 8. Verma and kanhare (2007); Ecological Studies on predatory Fishes of Sagar Lake, *Geobios*, Vol.- 6 pp 269-271